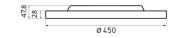
Room lighting VIVAA.fit VIA 6000/940/D

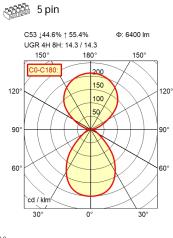
114489000-00813052

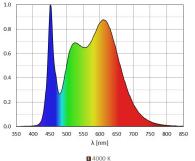


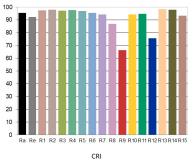




CE R







Work equipment **Connected load Power consumption** Luminous flux Luminous efficiency 1) Light type/-color Colour temperatur **Color rendering index** Light distribution **Direct ratio Glare control** Luminance (L65) Unified glare rating (4H 8H)²⁾ System of protection **Class of protection** Technology Operation **Emergency lighting** Housing Light source cover Mains lead Fastening Maximum ambient temperature EAN Weight (net) Dimensions **Special features**

Power supply unit 220 - 240 V; 50 Hz; 60 Hz ca. 53 W approx. 6.400 lm approx. 120 lm/W Cold white approx. 4.000 K $CRI \ge 90; R9 \ge 50$ Direct/indirect approx. 45 % optical film $\leq 2.800 \text{ cd/m}^2$ ≤ 16 IP 20 I DALI External none White Acrylic (PMMA); Satine Direct power supply; 5 pin Ceiling mounted 25 °C 4013330151959 ca. 4,9 kg 48 mm Separated, direct and indirect light individually adjustable; DALI Load 2x; Suitable as emergency lighting

1)

2)

For luminaires with separate control gear, the luminous efficacy refers to the luminaire head without control g according to DIN EN 12464-1:2021