## **Arm-mounted luminaire ROCIA.focus** RFD 600/850/DS

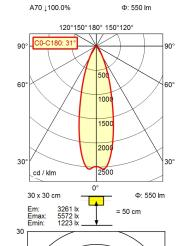
114568000-00816833





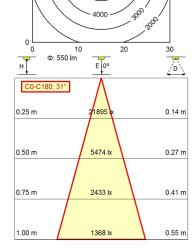


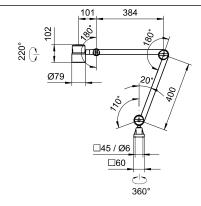




20

10





Light source LED Without Work equipment

**Connected load** 12 - 28 V; 12-28 V, AC and 12-40 V, DC; AC; DC

**Power consumption** ca. 7 W Luminous flux approx. 550 lm

Luminous efficiency 1) approx. 68 lm/W Light type/-color Cold white Colour temperatur approx. 5.000 K Color rendering index CRI ≥ 80

Light distribution Wide beam; Direct; approx. 100 %

Beam angle 30° **Chromaticity tolerance LED** < 4 SDCM Glare control **Optics** Luminance (L65) ≤ 6.000 cd/m<sup>2</sup>

UGR class (4H 8H; EN 12464-1) ≤ 19 System of protection/Class IP 67: III

Switchable; Continuously dimmable **Technology** 

Operation Push button

Housing Aluminium; Anodised; Black

Light source cover Borosilicate

Tubular aluminium section; Anodized; Black Arm

Balance of articulation joints Spring

Mains lead ca. 2,8 m; With free stranded wires

Table clamp (accessory); Wall bracket (accessory); **Fastening** 

Screw-down flange 40 °C

Maximum ambient temperature

4013330193195 **EAN** Weight without/incl. packaging ca. 1,8 kg

**Special features** Fully spring-relieved arm

For luminaires with separate control gear, the luminous efficacy refers to the luminaire head without control g

## Arm-mounted luminaire ROCIA.focus RFD 600/850/DS

