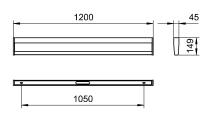
Ceiling mounted luminaire. VANERA.fit VAA 6000/930

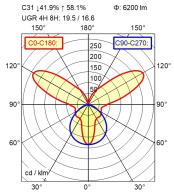
114573000-00816968

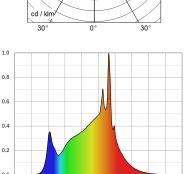






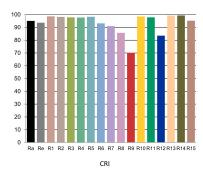
20 CE





550 600 650 700 750 800 850

350 400 450 500



Work equipment Electronic ballast **Connected load** 220 - 240 V; AC; 50 Hz; 60 Hz Power consumption ca. 46 W Standby ca. 0,3 W Luminous flux approx. 6.200 lm Luminous efficiency 1) approx. 134 lm/W Light type/-color Warm white Colour temperatur approx. 3.000 K

Light distribution Direct/indirect; approx. 42 %

Chromaticity tolerance LED< 3 SDCM</th>UGR class (4H 8H; EN 12464-1)≤ 22System of protection/ClassIP 40; ITechnologySwitchable

Color rendering index

Housing Aluminium; Powder coatet; Traffic white Light source cover Acrylic (PMMA); Clear; Structured

 $CRI \ge 90; R9 \ge 50$

Mains lead Connector

Design mounted version

Fastening Available separately

Minimum ambient temperature $-10\,^{\circ}\text{C}$ Maximum ambient temperature $30\,^{\circ}\text{C}$

Life expectancy LED

EAN

4013330193133

Weight without/incl. packaging

Product compatible with

Special features

L90B50 50.000h

4013330193133

VANERA

Retrofittable; Inc.

Retrofittable; Indirect light component with Batwing diffuser for wide-beam light exit; Suitable as emergency lighting; Maintenance-friendly due

to easily accessible ballasts

¹⁾ For luminaires with separate control gear, the luminous efficacy refers to the luminaire head without control g